

Protection Gap Study

- as at the end of 2011

A Towers Watson study

Keith Walter Choo Oi San

3 August 2012

© 2010 Towers Watson. All rights reserved.



Introduction

Purpose of the study

About Towers Watson

In the Asia Pacific region alone, we have 27 offices in 13 countries with about 1,820 consultants and support staff. Estimate the protection needs and protection gap of working adults (economically active) in Singapore against the financial consequences of death, based on the profile of Singapore residents in 2011.

A previous study was completed by Nanyang Technological University ("NTU") based on the profile of Singapore residents in 2006.

Global breadth and depth

Our **14,000 associates** in **37 countries** work together to deliver the perspectives that give your organisation a clear path forward. It's a new world, and we're here to help you take it on.

> ASIA-PACIFIC • Australia • Greater China • India • Indonesia • Japan • Malaysia • Philippines • Singapore • South Korea • Thailand • Vietnam

EUROPE • Austria • Belgium • France • Germany • Ireland • Italy • Netherlands • Portugal • Russia • Spain • Sweden • Switzerland • United Arab Emirates • United Kingdom

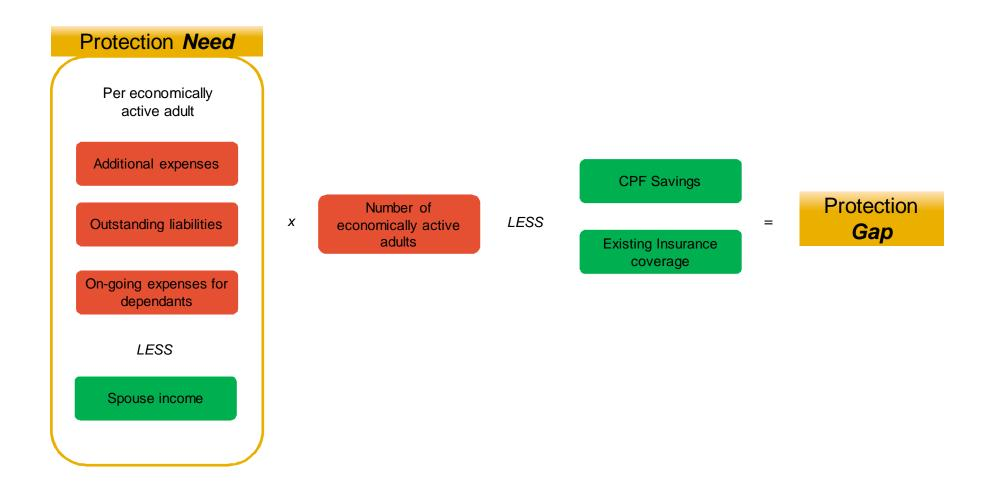
LATIN AMERICA · Argentina · Brazil · Chile · Colombia · Mexico · Uruguay

NORTH AMERICA · Bermuda · Canada · United States

TOWERS WATSON 700 Life Insurance Asso

© 2012 Towers Watson. All rights reserved.

Definition of the Protection Gap



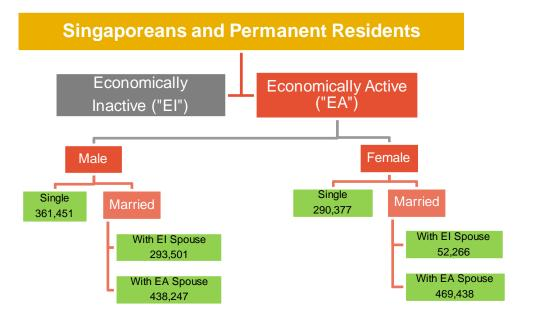


Number of Economically Active Adults



Total Singaporeans and Permanent Residents population end 2011: 3.8 million

Economically active adults: 1.9 million





Summary of Results



Total Protection Gap as at the end of 2011

End of 2011



- Protection Needs in Singapore have grown to almost \$1.2 trillion. Protection Gap¹
- Insurance protection coverage amounted to \$609 bn: *Protection Gap*
- CPF savings increased to \$122 bn: Protection Gap↓

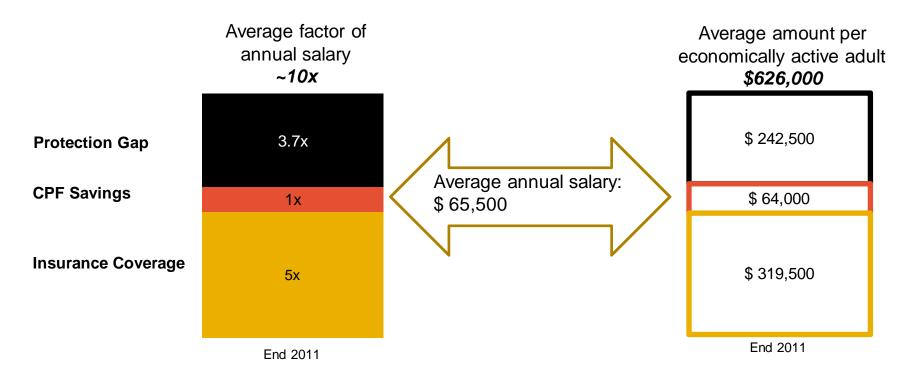
Overall Protection Needs and Gap Impacted by:

- Number of economically active adults;
- Inflation;
- Wages levels;
- Family profile (e.g. singles vs. married)

Normalise by expressing Protection Gap and components as a factor of annual income.



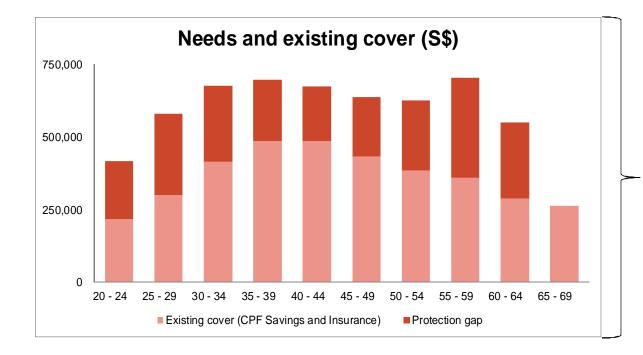
Protection Gap per Economically Active Adult (1)



- Overall Protection Needs were nearly 10x annual income.
- Overall Protection Gap was 3.7x annual income.
- Insurance plays a key role in closing the Protection Gap.



Protection Gap per Economically Active Adult (2)



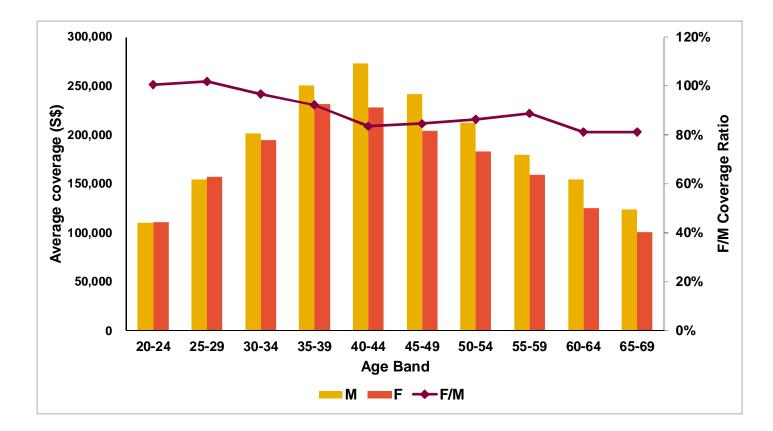
Average Protection Gap per economically active adult: 2011: \$242,500 Average insurance coverage per economically active adult: 2011: \$319,500

 Note: the amount of Protection Needs and Protection Gap varies by age bands, gender, income level, and family profile.



Insurance statistics analysis (1)

- Average sum insured per life insured by age band and gender



Average individual life insurance coverage (excluding HPS).

Conclusions

2011 Protection Gap Study (conducted by Towers Watson)

\$462^{bn}

Protection Gap in Singapore

10[×]

Annual salary needed to meet the Protection Needs

Protection Needs vary by a number of factors including age, gender, income level, and family profile. Average protection need is **\$626,000** per working adult

3.7×

Annual salary needed to meet the Protection Gap

After allowing for CPF savings and existing insurance coverage, the average remaining Protection Gap is **\$242,500** per working adult **2006 Protection Gap Study** (conducted by Nanyang Technological University)

\$526^{bn}

11[×]

\$495,000 per working adult

\$329,000 per working adult

 7.6^{\times}

TOWERS WATSON




© 2012 Towers Watson. All rights reserved.

Appendix

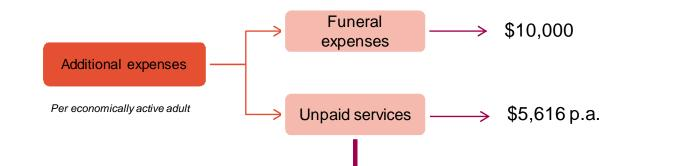


Definition of the Protection Gap





Additional Expenses per Economically Active Adult





What is it?

Unpaid contribution to the household eg sending children to school, cooking meals, feeding children etc.

Estimated by the cost of a part-time maid.



Outstanding Liabilities per Economically Active Adult







What is it?

Personal loans include credit card balances, car loans and other personal bank loans.

Personal loans as a proportion of annual personal disposable income was 123%.

What is it?

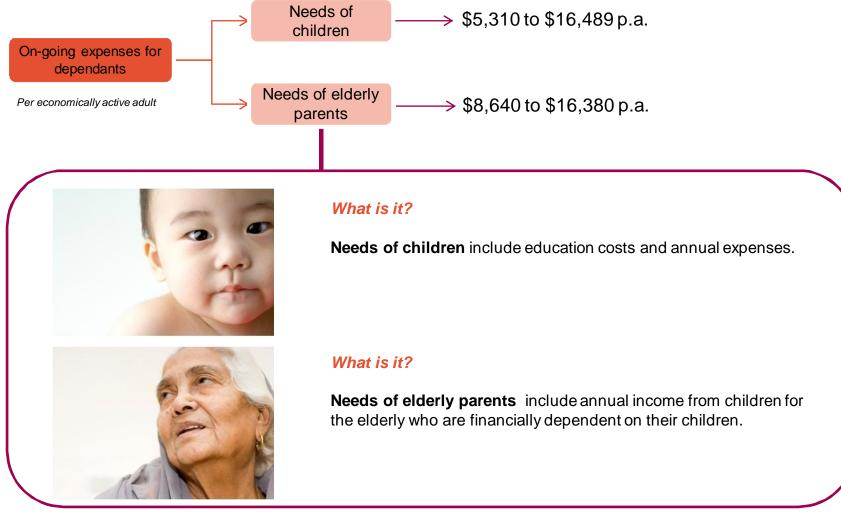
Housing loans include outstanding public and private housing loans.

Housing loans as a proportion of annual personal disposable income was 331%.

TOWERS WATSON



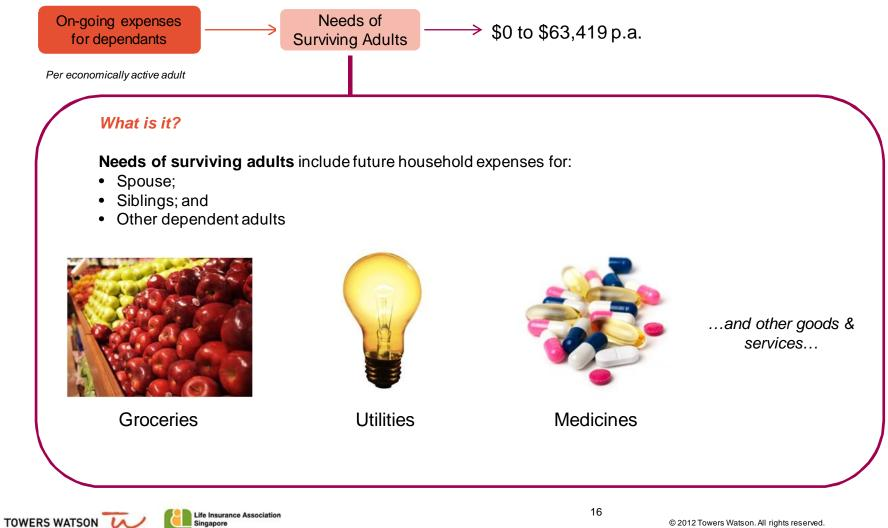
On-Going Expenses for Dependants per Economically Active Adult (1)



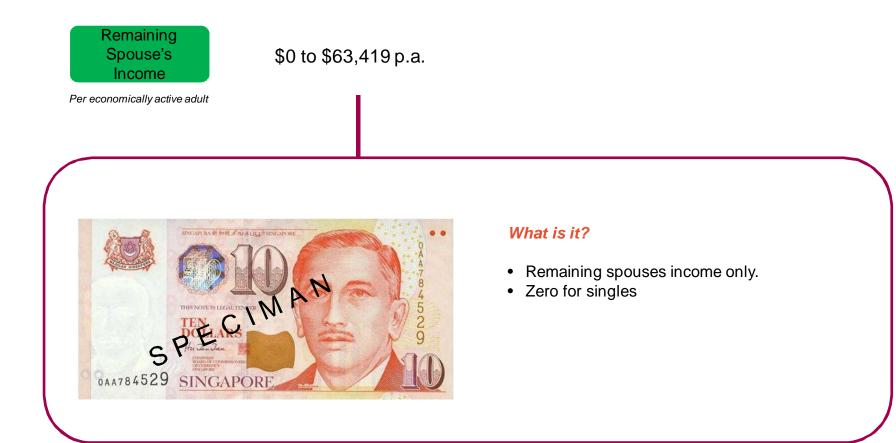
TOWERS WATSON



On-Going Expenses for Dependants per Economically Active Adult (2)

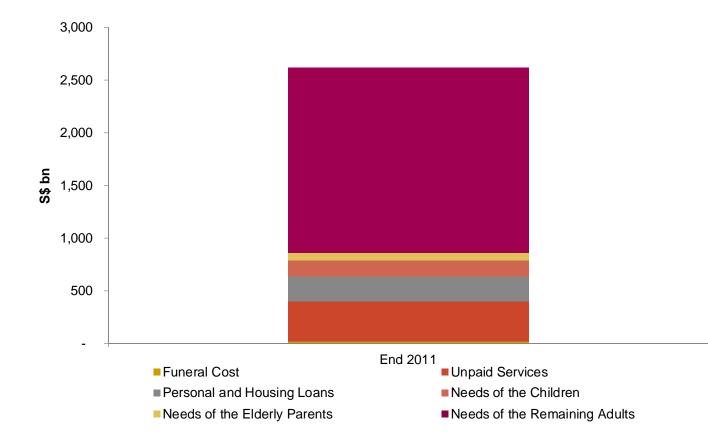


Remaining Spouse's Income per Economically Active Adult





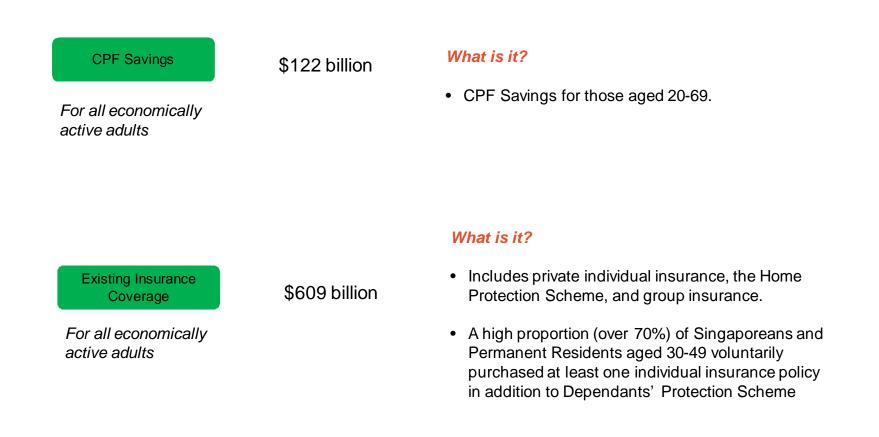
Total Protection Needs before Spouse's Income



- Total number of economically active adults: 1.9 million
- The Needs of the Remaining Adults are by far the most significant need.



CPF Savings & Existing Insurance Coverage



Reliances and Limitations (1)

Reliances

- In producing this report, reliance was placed on, but not limited to the general accuracy and completeness of:
 - The following listed reports as shared by the Life Insurance Association, Singapore ("LIA"):
 - "Underinsurance in Singapore" dated 4 November 2006 by YEE Wah Chin and WU Yuan in a file entitled "1 Underinsurance report 4 Nov 2006.doc"
 - "Consumer Survey on Life Insurance" conducted by Saffron Hill in a file entitled "SaffronHill_Presentation.pps"
 - "Underinsurance in Singapore 2007 Update" by YEE Wah Chin in a file entitled "2007 Protection Gap Report(15 Dec 08).doc" and the associated appendices in a file entitled "Underinsurance report 29 Mar 07.doc"

We have relied on the LIA for having ensured that no previous agreements and Intellectual Property rights have been breached by from sharing with Towers Watson a copy of these reports.

- The life insurance data collected from the industry and the consistency of interpretation of the required data from company to company.
- Data and information, written and verbal, supplied by the LIA via tele-conversations or over email.
- While we have reviewed some of the information provided for overall reasonableness and consistency with our knowledge of the life insurance industry, we have not carried out independent checks of the data and other information supplied to us, nor have we checked all the formulae and calculation used to produce the results. The conclusions set out in this report are dependent on the accuracy and completeness of the information provided to us.
- In preparing this report we have relied on a variety of publicly available reports, documents and press articles.
 Although we have attempted to review all such information for reasonableness, we have not independently verified all information. Reliance is therefore placed on the accuracy of such information as obtained by us.

Reliances and Limitations (2)

Limitations

• This report and the opinions and conclusions contained herein are for the internal use of the LIA and is not intended for use by any third party (where third parties include member companies who are legally distinct from the LIA) and has been prepared by Towers Watson on an agreed basis to meet the specific purposes of the LIA.

This report must not be relied upon for any other purpose.

- Towers Watson gives no warranties as to the suitability of these reports for any purpose other than that for which they
 were originally provided and accept no responsibility or liability for any actions and/or decisions made by any third
 parties and/or member companies as a result. The LIA must make all third parties and/or member companies aware of
 this provision.
- Towers Watson has prepared this report in conformity with its intended utilisation by a person technically competent in the areas addressed. Judgements in respect of the statements made in this report should be made only after studying this report in its entirety, as the conclusions reached by a review of a section or sections on an isolated basis may be incorrect. Further, members of Towers Watson's staff are available to explain and/or amplify any matter presented herein, and it is assumed that the user of this letter will seek such explanation and/or amplification as to any matter in question. If you have any queries or questions regarding the above, please do not hesitate to contact us.



Reliances and Limitations (3)

- In reviewing this report, the reader recognises that Towers Watson's liability is restricted in respect of the following matters:
 - The future protection gap will vary from the results estimated as shown in the report. The calculated protection gap has been based on certain assumptions and parameters; deviations from the assumptions and parameters used would alter the protection gap results significantly. These assumptions and parameters include those which may be influenced by external factors such as inflation rates, the general economic environment and changes in demographic patterns, government policies and taxation.
 - The protection gap for each of the profiles studied is intended to represent the average protection requirement. The actual protection need and protection gap of an individual is likely to vary depending on the individual's specific circumstances for that profile.

